ECOFUND

Global Equity

October, 2024



Global Equity Fund with an Investment Strategy based on companies focused on sustainable development goals.

FUND KEY ASPECTS

FUND'S DESCRIPTION

1. Active Managed Global Equity Fund.



- 2. Fund's strategy based on companies following sustainable development goals i.e. mobility, energy efficiency, improved nutrition or preservation of natural resources.
- 3. To implement its strategy, the fund is unconstrained in regards to companies' market capitalization or country bias, in order to access companies with the best technological profile in line with principles listed above.

Actinve	Asset Management					
Discretionary						
KEY INFORMATION	N					
Share Class	B (70.5 mp)					
ID Price Vendor	52_ECOFUND_B					
ISIN	MX52OP0E0015					
Term	Long-Term					
Rating	N/A					
Investor	Individual, Legal Entity, Non- Taxable					
Buy	Every business day					
Sell	Daily					
Settlement Date	48 hrs.					
AUM's (mp)	98.71					

ACTINVER FUNDS

GLOBAL EQUITY LOCAL EQUITY NEARSHORING **GLOBAL** ACTIVAR ACTICRE MAYA ACTIED ACTISOO ACTIRVT ESFERA ACTGLCS OPORT1 JPMRVUS TEMATIK DIGITAL ROBOTIK ECOFUND SALUD

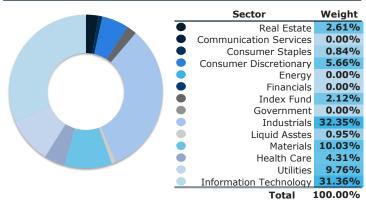
Active Management 🛨

TOP 10 HOLDINGS¹

Active Management +

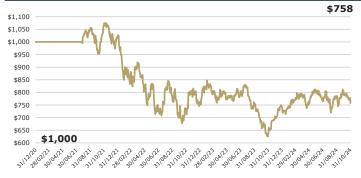
ID Price Vendor	Issuer	Sector	Weight		
1ASP_XYL_*	Xylem Inc/NY	Industria	3.83%		
1ASP_WCN_N	Waste Connections Inc	Industria	3.58%		
1ASP_LIN1_N	Linde PLC	Materials	3.57%		
1ASP_CDNS_*	Cadence Design Systems	Informati	3.50%		
1ASP_NEE_*	NextEra Energy Inc	Utilities	3.26%		
1ASP_SU_N	Schneider Electric SE	Industria	3.01%		
1ASP_ACM_*	AECOM	Industria	2.98%		
1ASP_SIE_N	Siemens AG	Industria	2.97%		
1ASP_TMO_*	Thermo Fisher Scientifi	Health Ca	2.84%		
1ASP_IFX_N	Infineon Technologies A	Informati	2.83%		
		Total	32.35%		

SECTOR BREAKDOWN¹

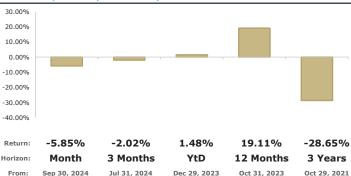


-"Liquid Assets" includes 1-day government repo and/or deposit accounts in MXN, USD and/or EUR.

GROWTH OF HYPOTHETICAL \$1,000.00 USD²



CURRENT RETURNS AS OF OCT 31, 2024; IN USD, ABSOLUTE³



CALENDAR RETURNS; IN USD, ABSOLUTE³

			,										
Share Class B	Jan	Feb	Mar	Apr	May	Jun	Jul	Aug	Sep	Oct	Nov	Dec	YEAR
2024	-1.25%	4.66%	3.01%	-5.10%	6.21%	-4.27%	0.82%	1.57%	2.47%	-5.85%			1.48%
2023	9.04%	-3.58%	2.13%	-3.87%	-1.84%	5.18%	1.91%	-7.79%	-9.15%	-7.44%	9.80%	6.90%	-1.15%
2022	-13.01%	-0.98%	2.99%	-10.50%	1.24%	-12.05%	12.37%	-4.27%	-10.09%	4.67%	9.84%	-6.11%	-26.18%
2021								1.30%	-7.19%	9.54%	-4.95%	1.38%	-0.76%



Asset Management

Acostúmbrate a ganar más® For more information, please visit: https://www.actinver.com/fondos https://www.actinver.com/ecofund

Call Center (CAT) +52 55-1103-6699

Where to buy:

- Online Banking (e-Actinver)
- Online Broker (Bursanet) • Actinver Brokerage Firm/Bank
- Before investing please:

Consider the investment objectives, risks, charges and expenses of the fund or annuity and its investment options. Contact Actinver for a free prospectus and, if available, summary prospectus containing this information. Read it carefully.

All data based on holdings as of Oct 31, 2024.
The chart reflects a hypothetical \$1,000 USD investment (management and local taxes deducted, assumes reinvestment of dividends, coupons and/or capital gains calculated) calculated as of Oct 31, 2024.
Equity Funds' absolute returns in USD (management and local taxes deducted according to the share class) as of Oct 31, 2024.
Investment return and principal value of an investment will fluctuate so that an investor's shares, when sold or redeem, may be worth more or less than the original cost.

The conformace and does not surpractive future results. Performance could be prositive or nearlier.

Investment return and principal value of an investment will fluctuate so that an investor's shares, when sold or redeem, may be Past performance and does not guarantee future results. Performance could be positive or negative. The Funds are regulated by Comisión Nacional Bancaria y de Valores (CNBV), local regulator for investment funds.