# **ESFERA**

### **Global Equity**

#### October, 2024



Global Equity Fund, actively managed which seeks to outperform the MSCI World Index in the long term.

#### **FUND KEY ASPECTS**

**FUND'S DESCRIPTION** 



- 1. Active Managed Global Equity Fund.
- 2. Investment strategy is based on stock selection of companies with high performance standards globally.
- 3. Stock selection takes into consideration some or all of ESG (Environmental, Social and Governance) Standards.

#### **Asset** Actinver Management **Global Equity KEY INFORMATION** (366.9 mp) **Share Class ID Price Vendor** 52 ESFERA B MX52ES020093 **ISIN** Term Long-Term Rating N/A Individual, Legal Entity, Non Investor Taxable Every business day Buy Sell Daily **Settlement Date** 24 hrs. 406.47 AUM's (mp)

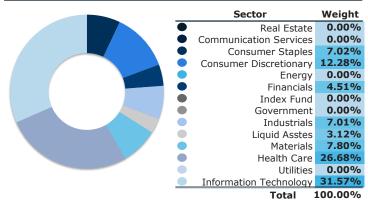
#### **ACTINVER FUNDS**

**GLOBAL EQUITY LOCAL EQUITY** NEARSHORING **GLOBAL** ACTIVAR ACTICRE MAYA ACTIED ACTI500 ACTIRVT ESFERA ACTGLCS OPORT1 JPMRVUS TEMATIK DIGITAL ROBOTIK ECOFUND SALUD Active Management

#### TOP 10 HOLDINGS<sup>1</sup>

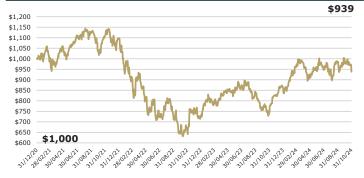
ID Price Vendor	Issuer	Sector	Weight
1ASP_NVDA_*	NVIDIA Corp	Informati	9.33%
1ASP_LIN1_N	Linde PLC	Materials	5.40%
1ASP_MSFT_*	Microsoft Corp	Informati	5.30%
1ASP_RACE_N	Ferrari NV	Consumer	5.27%
1ASP_ADYEN_N	Adyen NV	Financial	4.51%
1ASP_MA_*	Mastercard Inc	Informati	4.33%
1ASP_ILMN_*	Illumina Inc	Health Ca	4.10%
1ASP_ACOF_N	Atlas Copco AB	Industria	3.92%
1ASP_CSL_N	CSL Ltd	Health Ca	3.85%
1ASP_ASML_N	ASML Holding NV	Informati	3.82%
	-	Total	49.82%

#### SECTOR BREAKDOWN<sup>1</sup>

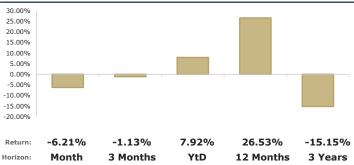


-"Liquid Assets" includes 1-day government repo and/or deposit accounts in MXN, USD and/or EUR.

## **GROWTH OF HYPOTHETICAL** \$1,000.00 USD<sup>2</sup>



## **CURRENT RETURNS AS OF** OCT 31, 2024; IN USD, ABSOLUTE<sup>3</sup>



Dec 29, 2023

#### CALENDAR RETURNS; IN USD, ABSOLUTE<sup>3</sup>

Share Class B	Jan	Feb	Mar	Apr	May	Jun	Jul	Aug	Sep	Oct	Nov	Dec	YEAR
2024	2.79%	8.05%	1.87%	-7.34%	3.26%	0.75%	0.07%	4.00%	1.37%	-6.21%			7.92%
2023	10.36%	-1.67%	6.53%	2.29%	-1.80%	4.35%	1.61%	-5.86%	-8.00%	-3.69%	10.98%	5.64%	20.40%
2022	-11.46%	-5.89%	-0.12%	-10.82%	-2.85%	-8.48%	9.97%	-8.07%	-11.84%	3.87%	12.09%	-3.68%	-34.03%
2021	-1.35%	-0.13%	-0.02%	4.61%	2.94%	3.63%	2.52%	-0.34%	-7.67%	6.68%	-2.46%	1.48%	9.50%



#### **Asset** Management

Acostúmbrate a ganar más® For more information, please visit: https://www.actinver.com/fondos https://www.actinver.com/esfera

#### Call Center (CAT) +52 55-1103-6699

From:

Sep 30, 2024

Where to buy:

- Online Banking (e-Actinver)
- Online Broker (Bursanet) • Actinver Brokerage Firm/Bank
- Before investing please:

Jul 31, 2024

Consider the investment objectives, risks, charges and expenses of the fund or annuity and its investment options. Contact Actinver for a free prospectus and, if available, summary prospectus containing this information. Read it carefully.

Oct 31, 2023

Oct 29, 2021

All data based on holdings as of Oct 31, 2024.
The chart reflects a hypothetical \$1,000 USD investment (management and local taxes deducted, assumes reinvestment of dividends, coupons and/or capital gains calculated) calculated as of Oct 31, 2024.
Equity Funds' absolute returns in USD (management and local taxes deducted according to the share class) as of Oct 31, 2024.
Investment return and principal value of an investment will fluctuate so that an investor's shares, when sold or redeem, may be worth more or less than the original cost.

Investment return and principal value of an investment will fluctuate so that an investor's shares, when sold or redeem, may be Past performance and does not guarantee future results. Performance could be positive or negative. The Funds are regulated by Comisión Nacional Bancaria y de Valores (CNBV), local regulator for investment funds.