JPMRVUS

Global Equity

Powered by J.P. Morgan Asset Management

FUND'S DESCRIPTION

October, 2024



Active managed fund focused on high-conviction value and growth stocks (20-40 stocks) based on J.P. MorganAsset Management's view and selection process.

FUND KEY ASPECTS



- 1. Fund that capitalizes on J.P Morgan Asset Management's experience and best investment ideas.
- 2. Concentrated blended portafolio of high conviction US growth and value companies ((20-40 stocks).

Total

39.65%

3. Active management that seeks to provide long-term capital growth.

Actinver

Management J.P.Morgan

Discretionary

ASSET MANAGEMENT

KEY	INFORMATION	
<u> </u>		i

Share Class	B-1	(752.8 mp)				
ID Price Vendor	52_JPMRVUS_B-1					
ISIN	MX52AC1H0018					
Term	Long-Term					
Rating	N/A					
Investor	Individual, Legal Entity, Non- Taxable					
Buy	Every business day					
Sell	Daily					
Settlement Date	24 hrs.					
AllMia (mm)	1 090 9	2				

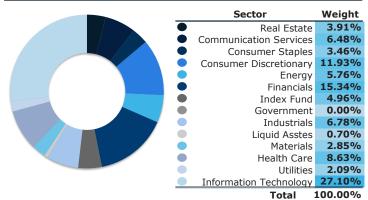
ACTINVER FUNDS

GLOBAL EQUITY LOCAL EQUITY NEARSHORING **GLOBAL** ACTIVAR ACTICRE MAYA ACTIED ACTISOO ACTIRVT ESFERA ACTGLCS OPORT1 JPMRVUS TEMATIK DIGITAL ROBOTIK ECOFUND SALUD Active Management + Active Management +

TOP 10 HOLDINGS¹

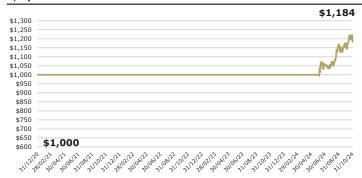
ID Price Vendor Issuer Sector Weight 1ASP MSFT * Microsoft Corp Informati... 6.05% 1ASP_NVDA_* **NVIDIA Corp** Informati... 5.95% Consumer ... 1ASP AMZN * Amazon.com Inc 5.16% 1ASP_META_* Meta Platforms Inc 4.51% Communica... 1ASP_AAPL_* Apple Inc Informati... 3.55% 1ASP_KMI_* Kinder Morgan Inc 3.17% Energy 1ASP_BRKB_* 2.87% Berkshire Hathaway Inc Financial... Informati... 1ASP_AVGO_* Broadcom Inc 2.87% 1ASP_COF_* 2.86% Capital One Financial C... Financial... 1ISP_BBUS_* JPMorgan BetaBuilders U. Funds 2.66%

SECTOR BREAKDOWN¹

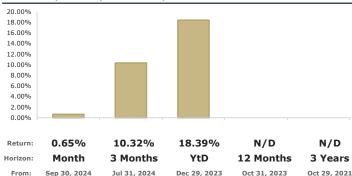


-"Liquid Assets" includes 1-day government repo and/or deposit accounts in MXN, USD and/or EUR.

GROWTH OF HYPOTHETICAL \$1,000.00 MXN²



CURRENT RETURNS AS OF OCT 31, 2024; IN MXN, ABSOLUTE³



CALENDAR RETURNS; IN MXN, ABSOLUTE³

			,	,		_							
Share Class B-1	Jan	Feb	Mar	Apr	May	Jun	Jul	Aug	Sep	Oct	Nov	Dec	YEAR
2024						5.07%	2.14%	8.46%	1.06%	0.65%			18.39%
2023													
2022													
2021													

Actinver

Asset Management

Acostúmbrate a ganar más® For more information, please visit: https://www.actinver.com/fondos https://actinver.com/ipmrvus

Call Center (CAT) +52 55-1103-6699

Where to buy:

- Online Banking (e-Actinver)
- Online Broker (Bursanet) • Actinver Brokerage Firm/Bank
- Before investing please:

Consider the investment objectives, risks, charges and expenses of the fund or annuity and its investment options. Contact Actinver for a free prospectus and, if available, summary prospectus containing this information. Read it carefully.

1. All data based on holdings as of Oct 31, 2024.
2. The chart reflects a hypothetical \$1,000 MXN investment (management and local taxes deducted, assumes reinvestment of dividends, coupons and/or capital gains calculated) calculated as of Oct 31, 2024.
3. Equity Funds' absolute returns in MXN (management and local taxes deducted according to the share class) as of Oct 31, 2024.
3. Equity Funds' absolute returns in MXN (management and local taxes deducted according to the share class) as of Oct 31, 2024.
3. Equity Funds' absolute returns in MXN (management and local taxes deducted according to the share class) as of Oct 31, 2024.
3. Equity Funds' absolute returns in MXN (management and local taxes deducted, assumes reinvestment of dividends, coupons and/or capital gains calculated) calculated as of Oct 31, 2024.
3. Equity Funds' absolute returns in MXN (management and local taxes deducted, assumes reinvestment of dividends, coupons and/or capital gains calculated) calculated as of Oct 31, 2024.
3. Equity Funds' absolute returns in MXN (management and local taxes deducted, assumes reinvestment of dividends, coupons and/or capital gains calculated) calculated as of Oct 31, 2024.
3. Equity Funds' absolute returns in MXN (management and local taxes deducted, assumes reinvestment of dividends, coupons and/or capital gains calculated) calculated as of Oct 31, 2024.
3. Equity Funds' absolute returns in MXN (management and local taxes deducted, assumes reinvestment of dividends, coupons and/or capital gains calculated) calculated as of Oct 31, 2024.
3. Equity Funds' absolute returns in MXN (management and local taxes deducted, assumes reinvestment of dividends, coupons and/or capital gains calculated) calculated as of Oct 31, 2024.
3. Equity Funds' absolute returns in MXN (management and local taxes deducted, assumes reinvestment of dividends, coupons and/or capital gains calculated as of Oct 31, 2024.
3. Equity Funds' absolute returns in MXN (management and local taxes deducted, assumes reinvestment of Oct 31, 2024.
3